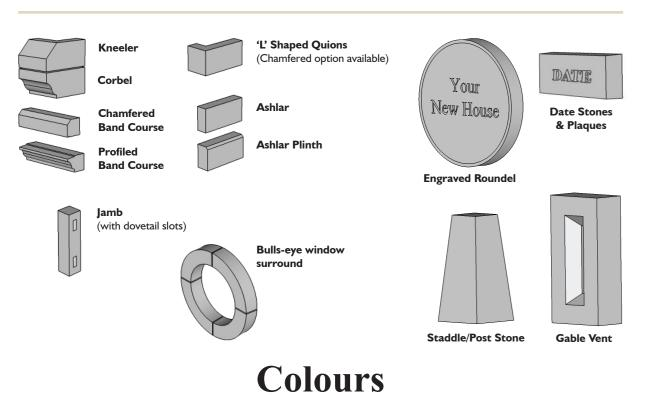
About Us

Broad Stone Cast Products is a manufacturer of architectural cast stone dressings, supplying major Plc building contractors, national and independent builders merchants.


We're run as a small friendly family business and pride ourselves on giving an overriding attention to detail and customer requirements. Whilst specialising in ornate and profiled bespoke designs, we have a large selection of standard profiles which can satisfy the designers demands.

Our cast stone is manufactured by hand by means of a semi-dry mix of aggregates, cement, waterproofer and pigments which is compacted into either timber, steel or fibreglass moulds. Once complete, the unit is immediately demoulded and left to cure. The finish is smooth with a similar performance and appearance of natural stone.



Further Dressings

Our Dorset sourced aggregates give a very similar look to natural Portland limestone. Below are the standard range of colours, which will suit most requirements. Talk to us, if there's something a little different you need.



The above colours are indicative and are representative of the manufactured cast stone. Samples are available on request



01202 739200 | info@broad-stone.co.uk

www.broad-stone.co.uk

Unit I, The Old Dairy, Manor Farm, Bushes Road, Pimperne, Dorset, DT118US

Broad Stone Cast Products Ltd



Architectural Cast Stone Dressings

Cills

	S = Sto	ooling		Ref	н	W	Ν	U	S	Max Length (single unit)
U = Ups	×	2		BSI	140	150	90	65	100	1400
	Height		™ 8	BS2	140	170	90	65	120	1400
			= Nose	BS3	140	200	90	65	150	1400
			→ z	BS4	65	150	40	65	100	1200
	₩	= Width		BS5	140	225	90	65	175	1400
	Section of stooled cill			BS6	140	250	90	65	200	1400
				Slip cills, i.e. cills without stooling are also available						
Window Opening						Window Opening				
Overall					,	Overall				
Elevation of stooled cill						Plan of stooled cill				
Decorative Heads										
Popular coursing for plain, chamfered and splayed decorative heads.										
These are non structural.										
		T i			\Box					
Plain Head Cha			Chamfe	ered Head		Splave	d Head	Spla	ved Head	with Keystone
						. ,			,	,
Ref	н	т								
HI	140	100								
H2	140	120	т						-	
H3	215	100				N			1	
H4	215	120								
H5	290	100	×	T	als i	il et a				
H6	290	120								
	D	N X	X / •	da				-		

Portico - A Grand Entrance



Bay Windows

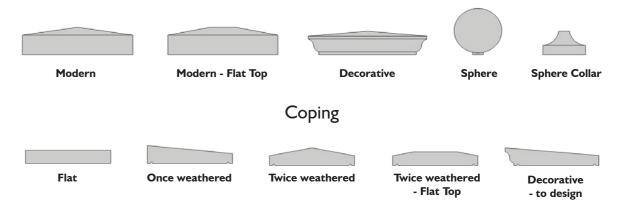
A selection of 45° , $60^\circ \& 90^\circ$ bays are available in a variety of cill sections.



Hard Landscaping



Pier & Gate Caps



Bespoke Items

Made to match existing features



For more detailed information on our products please vist our website

www.broad-stone.co.uk

Or please get in touch with us on

01202 739200 | info@broad-stone.co.uk